Order form

Agava SL™

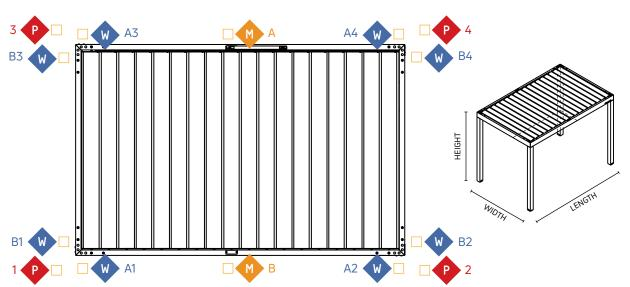
Step 1 / Client information

Client		Deli	ver to (when different) Project	
Name		Name		Name	
Address		Addre	SS .	Date	
				Requested date delivery (week)	
Phone		Phone	9		
E-mail		E-mai	l		
With signoff of this Order Client declares, that the C read and accepts the Ger and Conditions of Soltec are published on www.so	Client has neral Terms d.o.o., which	Stan	np & signature		
Step 2 /	Produ		nformation		
Type of pergola	Type o	f installal	^	Dimensions (sp	pecify in mm)
☐ Agava SL 160/28		☐ Type 1	☐ Type 5		
Agava SL 170/28		☐ Type 2	2 T ype 6		
Agava SL 170/36			- 1971		
Agava SL 240/36Agava SL 240/60		☐ Type 3	3 🔲 Type 7	HEIGHT	
ŭ			/ Tube 0		
Quantity of Pergola		☐ Type 4	4 Type 8	\	LENGTH
Number				WIDTH	
Number of poles	Height of	pergola	Colour		
O poles	P1		Standard STRUCTURE		
☐ 1 pole	P2		grey	grey white	DB 703
☐ 2 poles	P3		anthracite RAL 7016	aluminium traffic RAL 9006 RAL 90	micro- structure
☐ 3 poles		7.75	BLADES	grey white	
☐ 4 poles	Hight of pergola possible only w foot mounting.		grey anthracite RAL 7016	grey white traffic RAL 9006 RAL 90	DB 703 smooth
additional pole:	Extra cost of hig and external for		Non-standard	Ť	·
	is 160 €.	3	Subject to additional payment.	DI ADEC	
			STRUCTURE RAL no.	BLADES RAL no.	
			Finish	Finish	

Agava SL™

Step 3 / Drawing with marked specifications

Mark motor position, water exit and power supply on top view







location of power supply



location of water exit



- \cdot Water exit is possible on same pole as electricity, but only if Type P is ordered as special option of water evacuation.
- · Pergola must have min. 2 water exits!
- · Position of cutting is on pole foot.

LED lights

A) LED lights integrated into the blades



Position of LED lights (mark on drawing)

B) LED strip lights Length of LED (m)

Blades opening way


_		
RGB		

length: 1972 mm					nm	length: 3798 mm									length: 5624 mm											length: 7596 mm																			
1	2	3	4	5	6	7	8	9	10	11	12	13	14	15	16	17	18	19	20	21	22	23	24	25	26	27	28	29	30	31	32	33	34	35	36	37	38	39	40	41	42	43	44	45	46

gava SL™

Step 4 / Options

ZIP blinds



Position

- □ P1 P2
- P1 P3 □ P2 - P4
- □ P3 P4

Fabric Serge

- ☐ 108101 grey-white
- ☐ 108108 grey
- ☐ 108118 grey-black
- 116101 linen-white ☐ 117101 pearl-white
- □ 117117 pearl

Fabric Soltis

+ 10%

Crystal full screen

+ 10%

Crystal window

dim.

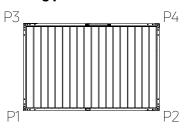
Motor

- standard
- Somfy

Colour of guides

- Same as pergola frame
- □ Different RAL NO.

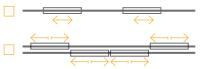
Sliding panels

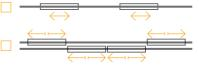


Position

- □ P1 P2
- □ P1 P3
- □ P3 P4 □ P2 - P4

Sliding type





Colour / Standard

- grey anthracite RAL 7016
- grey aluminium RAL 9006
- white traffic RAL 9016

Type

- wood
- □ alu screen

panels

Number of

Dimension of panels (width in mm)


Colour /

Non-Standard

Subject to additional payment +10%.

RAL no.

Glass panels

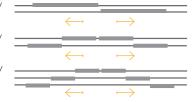


Position

- □ P1 P2 P3 - P4
- □ P1 P3 P2 - P4

Folding type

- 2 panels / 2 guides 4 panels / 2 guides
- 6 panels / 3 guides



Colour / Standard

- grey anthracite RAL 7016
- grey aluminium RAL 9006
- ☐ white traffic RAL 9016

Number of panels

Dimension of panels (width in

mm)

Non-Standard Subject to additional payment +10%.

Colour /

RAL no.

Agava SL™

Step 5 / Accessories

Sensors	Sound system	Remote control	Heater Heliosa					
☐ Rain sensor	Number of speakers	Quantity	Quantity					
□ Wind sensor□ Snow sensor (Rain + Temperature sensor□ Temperature sensor□ Presence sensor	Dluelooli	☐ Teleco / 42-channels☐ Somfy / 4-channels☐ Somfy / 1-channel☐ T-mate APP☐ Daisy APP☐						
□ standard	Foot mounting standard (inox) / internal	External foot mounting protection	Position of holes on profile for wall fixation					
optional P1 P3 P2 P4	optional / external	□ galvanization□ galvanization + painting□ inox	drill the profile (indicate on drawing)no drilling (client ensures power supply)					
Step 6 / 0	ptions roof							
Covers for non standar Subject to additional payment 30 € Type A / Convex typ Type B / Concave ty	e Type (-	pecial water evacuation ubject to additional payment 150 € / pcs Type V Type P Type H					
	and drawin ed specifica	g Step tions comm	8 / Additional ents					
		To be filled t	y Soltec / manufacturer					
		Value Shipping						
		In total						
		Offer number						
		Project refere	nce number					
		Date						

SOLTEC d.o.o. • Obrtna ulica 9 • 8257 Dobova, Slovenia **T** +386 (0)7 45 27 126 • **E** info@soltec.si • **www.soltec.si**

43